

USING TITLEFLEX FOR WORKFLOW IMPROVEMENTS

Rev. 201605

Table of Contents

Overview	2
Running Multiple Searches in TitleFlex	
Keeping Favorite Reports	
One-Time Field Edit: Property Detail Report	ט

Overview

This document will outline some workflow tips and tricks built into TitleFlex to help maximize your efficiency with the platform.

The information here is relevant to anyone who works in a research or processing position where multiple tasks or cases are being managed at a given time. TitleFlex is designed to support you in such an environment.

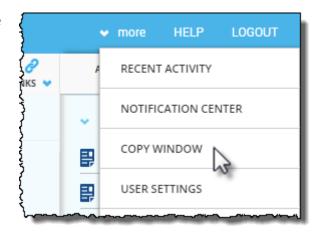
TitleFlex also provides an option to support instances where property characteristics need to be updated for your business records.

Running Multiple Searches in TitleFlex

During times when the workload is high and multiple properties and owners are being researched, TitleFlex allows you to have multiple instances open and run different searches in each browser tab. You might have to search for specific documents at one point while ordering reports for another property and running searches in FlexSearch for UCC statements.

If you find yourself in such a situation, remember that TitleFlex is setup to allow you to do multiple searches.

To use this feature, go to the More menu at the top right hand corner of the TitleFlex window and click Copy Window.



This will open another tab in your browser and keep you logged in. In the new window, click the CLEAR button to start a fresh search.



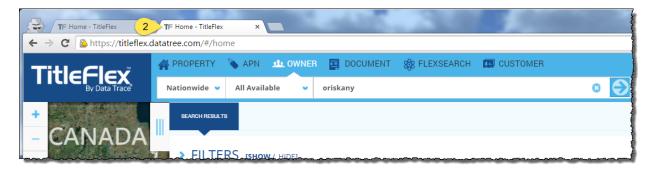
In the Search Bar, select the search option needed and start your next search.



Your original browser tab will retain the search you were working on.

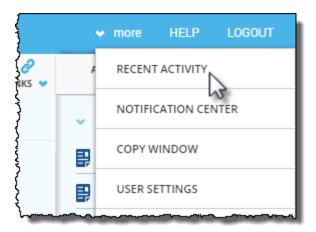


While your new tab will have the next search you are working on.



You can have as many tabs open as necessary.

Finally, all your work will be retained in the Recent Activities feature of TitleFlex.



Keeping Favorite Reports

Within your operations, there may be specific reports that you use repeatedly. While ordering reports is as quick as "click" and "order", if there are specific reports you use all the time, you can create favorites list that will keep your reports at the top of the list.

Normally, the Available Reports tab includes the Property Reports, Document Images and Valuation Reports sections. Open a section and order a report.

However, you can build a list at the top of the Available Reports where you can keep your favorites without having to open a section to order a report.

To setup a Favorites list, simply click the star to the right of the report.



This will add it to the top of the Panel.

To remove them, simply click the star again.





One-Time Field Edit: Property Detail Report

There may be times when County Assessor records surrounding a property's characteristics might be slightly different from what is currently on the property. In cases such as this, where your records need to contain current information, TitleFlex provides the ability to do a non-permanent update to property characteristics which can be printed or saved in the PDF report for your business records.

The Property Detail Report provides the option to update selected information specific to these sections of the report:



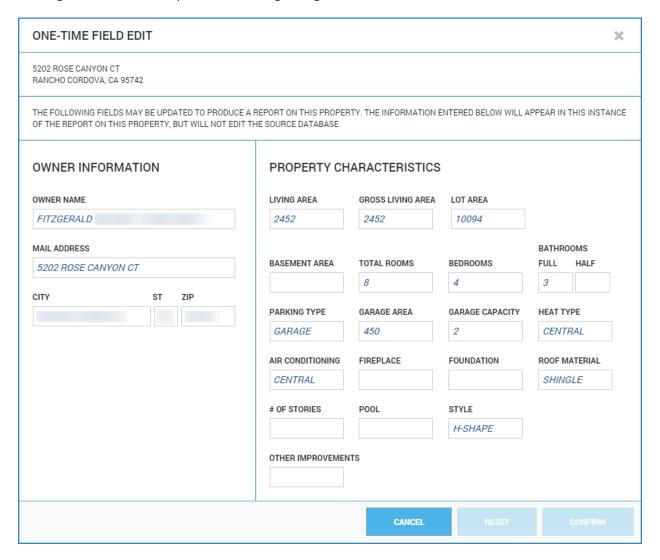
Property Characte	eristics (3)	~~~~~~~~~~~~~~~~~~~~~~~~~~~~~~~~~~~~~~		~~~~~~~~~~~~~~~~~~~~~~~~~~~~~~~~~~~~~~	~~~~~~
Gross Living Area:	2,452 Sq. Ft.	Total Rooms:	8	Year Built / Eff:	2010
Living Area:	2,452 Sq. Ft.	Bedrooms:	4	Stories:	
Total Adj. Area:		Baths (F / H):	3 /	Parking Type:	Garage
Above Grade:		Pool:		Garage #:	2
Basement Area:		Fireplace:		Garage Area:	450 Sq. Ft.
Style:	H-Shape	Cooling:	Central	Porch Type:	
Foundation:		Heating:	Central	Patio Type:	
Quality:	Average	Exterior Wall:		Roof Type:	Shingle
Condition:	Average	Construction Type:	Wood	Roof Material:	Shingle

To make these updates, click the Edit icon at the top of the report.



NOTE: If you do not see this icon, contact your company's local administrator as this is an administrator-defined permission.

Clicking the Edit Icon will open the following dialog box:



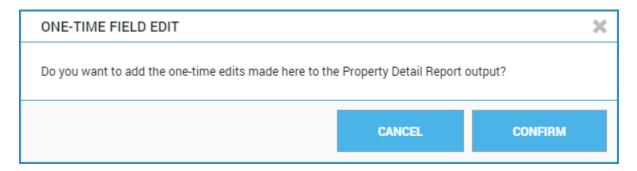
As you update the information, the selected fields will be highlighted in yellow.



Click Confirm to apply the changes.



You will receive and confirmation dialog box. Click Confirm to continue with the one-time edit.



Once the edits have been applied, the Property Detail Report will be updated and will contain a footer with the notification that modifications have been applied.

Gross Living Area:	2,452 Sq. Ft.	Total Rooms:	8	Year Built / Eff:	2010
_iving Area:	2,452 Sq. Ft.	Bedrooms:	5	Stories:	
Total Adj. Area:		Baths (F / H):	4 /	Parking Type:	Garage
Above Grade:		Pool:		Garage #:	2
Basement Area:		Fireplace:		Garage Area:	450 Sq. Ft.
Style:	H-Shape	Cooling:	Central	Porch Type:	
Foundation:		Heating:	Central	Patio Type:	
Quality:	Average	Exterior Wall:		Roof Type:	Shingle
Condition:	Average	Construction Type:	Wood	Roof Material:	Shingle
Site Information					
Land Use:	SFR	Zoning:	RD 5	# of Buildings:	1
State Use:		Lot Area:	10,094 Sq. Ft.	Water Type:	
County Use:	1 Family Residential	Lot Width / Depth:		Sewer Type:	
Acres:	0.2317	Usable Lot:		Res / Comm Units:	
Site Influence:					
Tax Information					
Assessed Year:	2015	Assessed Value:	\$297,850	Market Total Value:	
Tax Year:	2015	Land Value:	\$95,940	Market Land Value:	
Tax Area:	08004	Improvement Value:	\$201,910	Market Imprv Value:	
Property Tax:	\$5,454.08	Improved %:	67.79%	Market Imprv %:	
Exemption:		Total Taxable Value:	\$297,850	Delinquent Year:	